RELATIONSHIP BETWEEN PERSONAL HYGIENE AND ECHERICHIA COLI BACTERIA ON THE PALM OF CHILDREN'S SDN X IN KEDIRI CITY

by Institut Ilmu Kesehatan Bhakti Wiyata Kediri

Submission date: 17-Nov-2023 01:38PM (UTC+0700)

Submission ID: 2212931324

File name: TIONSHIP_BETWEEN_PERSONAL_HYGIENE_jurnal_publis_-_d3tlm_soal.pdf (1.13M)

Word count: 3179

Character count: 16908



Volume 7 No. 4 October 2023 Received: 14 September 2023 Revised: 28 September 2023 Accepted: 4 October 2023 Published: 28 October 2023 Available online at: http://e-journal.unair.ac.id/index.php/IMHSJ

RELATIONSHIP BETWEEN PERSONAL HYGIENE AND ECHERICHIA COLI BACTERIA ON THE PALM OF CHILDREN'S SDN X IN KEDIRI CITY

Binti Mu'arofah ¹ D, Puput Dinda Merlinda ²

¹ D3 Medical Laboratory Technology, Institut Ilmu Kesehatan Bhakti Wiyata Kediri

² DIV Medical Laboratory Technology, Institut Ilmu Kesehatan Bhakti Wiyata Kediri

Correspondence addres:
Jl. KH. Wachid Hasyim No 65 Kota Kediri
Email: binti.muarofah@iik.ac.id

Abstract

Introduction: Hands become an intermediary for germs entering the body. For this reason, hand hygiene must always be maintained to minimize the risk of germs entering our bodies, because hands often carry microorganisms from one person to another. The behavior of maintaining cleanliness, especially the palms of the hands, is an effort to empower students in the school environment to know and be able to practice how to maintain personal hygiene, especially the hands. If children do not practice proper personal hygiene, they will be at risk of experiencing various health problems. The aim of this research is to determine the relationship between personal hygiene and the presence of Echerichia coli bacteria on the palms of Children at SDN X In Kediri City. Method: The design used was cross sectional study. The population was 56. Sampling used Quota Sampling, namely 30 palm swabs from Children at SDN X In Kediri City. In giving scores for Personal Hygiene, a Likert scale was used. Materials used for research were EMB, TSIA, UREA and IMVC media, tools used were coot swabs, incubator, oven and autoclay, personal hygiene variables and Echerichia coli bacteria, research carried out from April to May 2023 Chi-square test analysis using SPSS (Statistical Program For Social Science). The results: 29 samples identified the presence of bacteria and 1 sterile sample, identified bacteria including Salmonella sp (30%) also found Klebsiella sp (20%) and Echerichia coli (47%) bacteria. The personal hygiene of the chindren showed 50% has bad personal hygiene, 43% has good personal hygiene and 7% has very good personal hygiene. As well as showing the presence of Echerichia coli bacteria on the palms of elementary school children. Conclusion A significant relationship was found in the statistical test because the results showed an Asymp.Sig value of 0.000 where the value <0.05 where Ha was accepted and H0 was rejected.

Keywords: Personal hygiene, infection, Echerichia coli

INTRODUCTION



e-ISSN 2656-7806 @Authors.2023

Published by <u>Universitas Airlangga</u>. This is an **Open Access (OA)** article distributed under the terms of the Creative Commons Attribution Share-Alike 4.0 International License (https://creativecommons.org/licenses/by-sa/4.0/).

DOI: 10.20473/imhsj.v7i4.2023.317-326

Personal hygiene is a way of caring for personal hygiene to maintain health. Someone who is sick, usually because of hygiene problems that are not paid enough attention. (Pooter and Perry, 2012). The aim of personal hygiene is to improve a person's level of health and maintain a person's personal hygiene (Tarwoto and Wartono, 2014). Children who maintain hand hygiene by regularly washing their hands with soap will avoid microorganisms. They spend most of their time at school, on average a child can spend up to 6 to 8 hours at school. Thus, the environment in schools and school buildings can expose bacteria and viruses that can affect children's health. (Anggraini *et al*, 2017).

The low awareness and lack of knowledge about health in children means that they still need supervision and guidance from the closest people or influential people to carry out their personal hygiene. If children do not do personal hygiene properly, they will be at risk of experiencing various health problems. Children's immune systems that are not strong enough can make children more vulnerable to bacterial attacks and infections from outside the body (Puspita *et al*, 2017).

Hands are one part of the body that plays a role in transferring infectious disease-causing agents (Pratama *et al.*, 2013). Dirty or contaminated hands can transfer pathogenic bacteria originating from the body's feces or other sources to food, prevention and control of transmission of infectious diseases can be done by washing hands. Based on research (Luby *et al.*, 2009), shows that consistent hand washing can reduce the risk. It is spread by aerobic, anaerobic and fecal-oral routes. (Wantiyah *et al.*, 2015; Widodo *et al.*, 2017).

Escherichia coli bacteria are Gram-negative bacteria in the form of short rods that are about 2 μm long, 0.7 μm in diameter, 0.4-0.7 μm wide and are facultative anaerobes. *E. coli* forms round, convex, and smooth colonies with well-defined edges (Jawetz *et al.*, 2009). *E. coli* is a member of the normal intestinal flora. E. coli plays an important role in the synthesis of vitamin K, the conversion of bile pigments, bile acids and the absorption of nutrients. *E. coli* belongs to the heterotrophic bacteria that obtain food in the form of organic substances from their environment because they cannot prepare the organic substances they need themselves. Organic substances are obtained from the remains of other organisms. These bacteria decompose organic substances in food into inorganic substances,

namely CO2, H2O, energy, and minerals. In the environment, these putrefactive bacteria function as decomposers and provide nutrients for plants. *E. coli* becomes a pathogen if the number of these bacteria in the digestive tract increases or is outside the intestine. *E. coli* produces an enterotoxin that causes some cases of diarrhea. *E. coli* associates with enteropathogens to produce enterotoxins in epithelial cells (Jawetz *et al.*, 2016). Clinical manifestations of infection by *E. coli* depend on the site of infection and are indistinguishable from symptoms of infections caused by other bacteria. *et al.*, 2016). *E. coli* bacteria can be everywhere, especially in tropical climates. *Escherichia coli* bacteria. Can contaminate food and can reproduce quickly due to hot and humid environmental conditions. In a weakened state of immune system, *E. coli* bacteria can easily enter through various routes, one of which is through poor hygiene or food contaminated with *E. coli* bacteria. (Majid, 2021)

This research aims to determine the relationship between personal hygiene and the presence of *Echerichia coli* bacteria on the palms Of Children at SDN X In Kediri City

METHOD

The research method used is cross sectional study. The population in this study was 56 Of Children at SDN X In Kediri City, grades 5 and 6. The samples in this study were palm swabs from Of Children at SDN X In Kediri City. The sampling technique used in this research is Quota Sampling. Data analysis In giving scores for personal hygiene, a Likert scale is used which is one way to determine scores in percentage terms. How to take palm swab samples from elementary school children 1) The right palm is swabbed using a sterile cotton swab that has been soaked in nutrient broth, in the direction of the cotton roll. 2) Swab the palm and between the fingers. 3) As a result of sampling, the swab is placed in a test tube containing Nutrient broth. 4) The test tube is closed using cotton wool and aluminum foil. 5) The samples were incubated at a temperature of 37°C for 24 hours (Anggraini, 2017) and to determine the relationship between *E. coli* bacterial contamination in the palm swabs Of Children at SDN X In Kediri City, namely using the Chi-square test using SPSS (*Statistical Program For Social Science*).

RESULT AND DISCUSSION

Based on the research on the Relationship between Personal Hygiene and the Presence of *Echerichia coli* Bacteria on the Palms Of Children at SDN X In Kediri City which has been carried out at the Bacteriology Laboratory of the Institut Ilmu Kesehatan Bhakti Wiyata Kediri as follows:

1. General Data

a. Characteristics of Respondents Based on Gender

Based on the research that has been done, it is known that th characteristics of respondents based on gender are as follows:

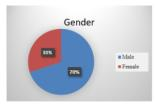


Figure 1. Percentage of Respondents by Gender

Based on the picture above, it can be seen that the gender of the respondents was 70% male (21 children) and 30% female (9 children).

b. Characteristics of Respondents Based on Age

Based on the research that has been done, it is known that the characteristics of respondents based on age are as follows:

Table 1. Characteristics of Respondents by Age

No.	Age	Frequency	Percentage (%)
1.	11 years	15	50
2.	12 years	15	50
	Total	30	100

2. Custom Data

a. Results of Identification of *Echerichia coli* Bacteria on Palms and Questionnaires Of Children at SDN X In Kediri City



Figure 2. Hand Swab Sampling Process

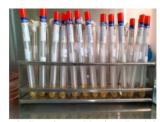


Figure 3. Samples on Nutrient Broth Media

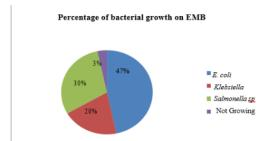


Figure 4. Percentage diagram for the presence of *Echerichia coli* bacteria on the palms of hands and questionnaires for Of Children at SDN X In Kediri City

Based on the picture above from 30 samples 29 samples identified the presence of bacteria and 1 sterile sample, identified bacteria including *Salmonella sp* (30%) also found *Klebsiella* sp (20%) and *Echerichia coli* (47%) bacteria.





Figure 5. Personal hygiene percentage diagram on the palms Of Children at SDN X In Kediri City

Based on the picture above, the results show 2 people (7%) with very good personal hygiene, 13 people (43%) with good personal hygiene, and 15 people (50%) with poor personal hygiene. The results of the questionnaire that has been calculated will be tested for validity and reliability. The questionnaire must be tested for validity and reliability in order to know that the questionnaire used is valid and consistent.

In this research the validity measurement used the Pearson Correlation technique, the data is said to be valid because the significance value is <0.05 (sig. <0.05) if the significance value is >0.05 (sig. >0.05) then the data is clearly invalid. Based on the validity test with the Pearson Correlation technique, a significance value of <0.05 (sig. <0.05) was obtained.

1. Reliability Test

Table 2. Cronbach's Alpha Reliability Test Results

Reliability Test			
Cronbach's Alpha	N of items		
.804	12		

In this study the reliability test used Cronbach alpha. A data is said to be reliable if the Cronbach's Alpha value is > 0.6. Based on the reliability test conducted, the Cronbach's Alpha value was 0.084, which means that the Cronbach Alpha value was > 0.6

2. Chi-Square Test

	Uji <i>Cl</i>	hi-Square	
	Value	df	Asymp. Sig. (2-sided)
Pearson Chi-Square	26.850 ^a	4	.000
N of Valid Cases	30		

From the statistical test results, the Asymp.Sig result was 0.000 where the value was <0.05, so it was said that there was a significant relationship, and it could be concluded that Ha was accepted and H0 was rejected, so that there was a relationship between personal hygiene and the presence of *Echerichia coli* bacteria Of Children at SDN X In Kediri City.

According to Amin *et al*, 2023. The presence of bacteria on hands can be an intermediary for gastrointestinal infections such as diarrhea, acute respiratory infections (ARI) and skin diseases. Also agree with the results of the 2019 research by Kurniati *et al*.

The results obtained in this research were Salmonella sp bacteria (30%) from 9 samples, Klebsiella (20%) from 6 samples, and Echerichia coli (47%) from 14 samples. Not much different from the results of research by Kurniati et al in 2019. The results of research on hand swabs from a group of elementary school (SD) students who lived along the river showed 70% Staphylococcus aureus and 30% Escherichia coli, while in a group of elementary school students who lived in Outside the riverbanks, Staphylococcus aureus was found at 66.7% and Escherichia coli at 33.3%. Meanwhile, according to Budiarti in 2016, on the hands of elementary school students on the banks of the Kuin River, it was stated that Staphylococcus aureus was the bacteria that dominated on the hands of elementary school students on the banks of the Kuin River, Banjarmasin, namely 67.7%, followed by Escherichia coli at 23.3% and Staphylococcus epidirmidis at 10 %. In the results of other research conducted by Budiarti in 2017, it was stated that the results of bacteria on the hands of students at SD Alalak Utara Banjarmasin were not much different, namely Staphylococcus aureus as much as 67.5% and Escherichia coli as much as 32.5%.

The research used EMB selective media but the media can be overgrown with other bacteria as in the results, namely *Klebsiella* and *Salmonella Spp*. According to (Hasnaul, *et al.*, 2017) the growth of bacteria other than *Echerichia coli* and *Klebsiella* on EMB media is because EMB media is a selective media capable of inhibiting the growth of Gram-positive bacteria so that they can grow Gram-negative bacteria, and according to the EMB media

catalog the media can grow bacteria. apart from *Echerichia coli* and *Klebsiella* but other bacteria such as *Salmonella sp* and *Proteus* can grow. Based on the questionnaire filled out by the respondents, the results of personal hygiene were very good, good and bad. In very good personal hygiene there was no growth of any bacteria in one sample, in good personal hygiene the average was *E.coli* bacteria and in bad personal hygiene the average was *Salmonella sp. E. coli* bacteria can be found on the hands of elementary school children with good personal hygiene values because children always wash their hands but don't use soap and running water. Meanwhile, *Salmonella sp* bacteria were found on the hands of elementary school children due to bacterial contamination on hands that came into direct contact with human, animal feces or other body fluids such as snot and food and drink contaminated by flies and did not wash their hands with soap. (Hasanah and Mahardika, 2020).

From the results of the research entitled the relationship between personal hygiene and the presence of *Echerichia coli* bacteria in the palm swabs of Children at SDN X In Kediri City, it was found that there was a significant relationship in the statistical test because the results showed an Asymp.Sig value of 0.000 where the value was <0.05 where Ha was accepted and H0 was rejected. Statistical results are supported by research (Luby *et al.*, 2009), that maintaining personal hygiene, especially washing hands can reduce the presence of *Coliform* bacteria that can survive in the palms of the hands.

CONCLUSION AND SUGGESTION

Based on the results of the research concluded that there is a relationship between personal hygiene and the presence of *Echerichia coli* bacteria on the palms of children at SDN X In Kediri City as evidenced by a Chi-Square value of <0.05. For future researchers, this can be done with more samples and the presence of *Echerichia coli* bacteria than other bacteria and add to the research by counting the number of bacteria to make it more specific.

ACKNOWLEDGMENT

Thank you to the Principal and children at SDN Sukorame in Kediri City, Staff of the Media and Bacteriology Laboratory of IIK Bhakti Wiyata Kediri. There is no conflict of interest in this research

REFERENCE

- Amin Shaloma Salsabila, Tita Zakiyyaa Ghozali, Meilisa Rusdiana Surya Efendi, 2023. Identifikasi Bakteri dari Telapak Tangan dengan Pewarnaan Gram (30-35) Universitas Diponegoro.
- Anggraini, L., Pinontoan, O., Boky, H. 2017. Gambaran Personal hygiene Siswa Sekolah Dasar Inpres 3/77 Ranowangko Kecamatan Tombariri Kabupaten Minahasa. Manado: Fakultas Kesehatan Masyarakat Universitas Sam Ratulangi.
- Biologi, J., Sains dan Teknologi, F., Alauddin Makassar, U., Biologi, T., Tarbiyah dan Keguruan, F., & Syekh Nurjati Cirebon Jl Perjuangan Cirebon, I. (2020). Prosiding Seminar Nasional Biologi di Era Pandemi COVID-19
- Brooks, GF., Carroll KC, Butel JS, Morse, and all. 2013. Mikrobiologi Kedokteran.
- Cita, Y. P. 2011. Bakteri Salmonella Typhi Dan Demam Tifoid. Jakarta: STIKES Istara Nusantara.
- Dewi, V. I. 2021. Hygiene Sanitasi Makanan Jajanan Kantin Sebuah Perguruan Tinggi Di Bandung Untuk Meningkatkan Kesehatan Lingkungan. Kumawula: Jurnal Pengabdian Kepada Masyarakat, 3(3), 375.
- Faizah, U. N., & Tridayanti, A. A. 2020. Pengujian Salmonella Dengan Menggunakan Media Ssa Dan Media Tsia Pada Makanan. Sumatera Utara.
- Halimah, Siti. 2008. Strategi Pembelajaran. Bandung: Citapustaka Media Perintis. Hasan, I. 2006. Analisis Data Penelitian Dengan Statistik. Jakarta: Bumi Aksara.
- Hasanan, Uswatun dan Dwi Rizki Mahardika. 2020 Edukasi prilaku cuci tangan pakai sabun pada anak usia dini untuk pencegahan transmisi penyakit. Seminar nasional pengabdian Masyarakat LPPM UMJ (hlm 150-159). Universitas Muhammadiyah Jakarta.
- Hayati, Alfia Nur dan Eram Tunggul Pawenang. 2021. "Analisis Spasial Kesehatan Lingkungan dan Perilaku di Masa Pandemi untuk Penentuan Zona Kerentanan dan Risiko" dalam Indonesian Journal of Public Health andNutrition. (hlm. 164-171). Semarang: Universitas Negeri Semarang.
- Hidayah, S. N., Hakim, A., Syahrir, A., & Anggraini, W. 2019. Analisis Efektivitas Biaya Seftriakson dan Sefotaksim pada Pasien Demam Tifoid Anak di Instalasi Rawat Inap Shofa dan Marwah PKU Karangasem Muhammadiyah Paciran. Paciran.
- Isro'in, L & Andarmoyo, S. (2012), Personal hygiene Konsep, Proses Dan Aplikasi Dalam Praktik Keperawatan: Graha Ilmu.
- Jawetz, Melnick, & Adelberg. Ed. 25. Penerbit Buku Kedokteran. Jakarta: EGC. Kolopaking M.S dan Daldiyono. 2009. Diare Akut. Dalam Buku Ajar Ilmu Penyakit Dalam Jilid I. Jakarta: Interna Pubishing.
- Kapil R, Bhavsar HK, Madan M. 2015. Hand hygiene in reducing transient fl ora on the hands of healthcare workers: An educational intervention.

- Kurniati Pauline Surya, Farida Heriyani, Lia Yulia Budiarti, 2019 "Gambaran Jenis Bakteri Pada Tangan Siswa Sekolah Dasar Di Sekitar Bantaran Sungai Lulut Banjarmasin"
- Kuswiyanto. 2017. Bakteriologi Buku Ajar Analis Kesehatan. Jakarta.
- Levani, Y., & Prastya, A. D. 2020. Demam Tifoid: Manifestasi Klinis, Pilihan Terapi Dan Pandangan Dalam Islam (Vol. 3, Issue 1).
- Pawenrusi, E.P. 2018. Penyuluhan Tentang Cuci Tangan Pakai Sabun (CTPS) di Kelurahan Sinrijala Rt 01/Rw 02 Makassar. Jurnal GESIT. 1 (1):1-7
- Potter, A & Perry, A. 2012. Buku ajar fundamental keperawatan; konsep, proses, dan praktik, vol.2, edisi keempat. Jakarta: EGC.
- Rejeki, Sri. 2015. Sanitasi, Hygiene, dan K3 (Kesehatan & Keselamatan Kerja). Rekayasa Sains: Bandung.
- Rizky Amiruddin, R. (2017). Isolation and Identification of Salmonella sp in Roasted Chicken From Restaurant in Syiah Kuala, Banda Aceh. JIMVET, 01(3), 265–274.
- Setiadi, A.K. 2013. Bakteri pada Telur Unggas. Politeknik Kesehatan Kemenkes, Semarang.
- Suyono B. 2016. Ilmu Kesehatan Masyarakat Dalam Konteks Kesehatan Lingkungan. Jakarta: EGC.
- Tarwoto dan Wartono. 2014. Kebutuhan Dasar Manusia dan proses keperawatan, edisi ketiga, Jakarta :EGC
- Wayan, N., Asthiningsih, W., & Wijayanti, T. (2019). Edukasi Personal hygiene Pada Anak Usia Dini Dengan G3CTPS.
- Widoyono. 2011. Penyakit Tropis: Epidemiologi, Penularan, Pencegahan, dan World Health Organization (WHO), 2009, Who Guidelines On Hand Hygiene In Health Care, Switzerland: WHO Press

RELATIONSHIP BETWEEN PERSONAL HYGIENE AND ECHERICHIA COLI BACTERIA ON THE PALM OF CHILDREN'S SDN X IN KEDIRI CITY

ORIGINALITY F	REPORT
----------------------	--------

10% SIMILARITY INDEX

11%
INTERNET SOURCES

2%

4%

PUBLICATIONS STUDENT PAPERS

PRIMARY SOURCES

erepo.unud.ac.id
Internet Source

4%

Submitted to Universitas Airlangga Student Paper

4%

gdic.unja.ac.id
Internet Source

2%

Exclude quotes On Exclude bibliography On

Exclude matches

< 2%